





BRINGING VALUE TO LIFE Since 1988



TABLE OF

Index	2
About Us	4
Quality/Craftsmanship	6
Lumber	8
Testimonial	9
Kids Health	10
FAQ's	12
Warranty	13
Space Shuttle Series	14
Pirate Ship Series	28
Teddy Bear Series	46
Build Your Own Adventure	60
Surfacing Options	70

SPACE SHUTTLE -LARGE SERIES-







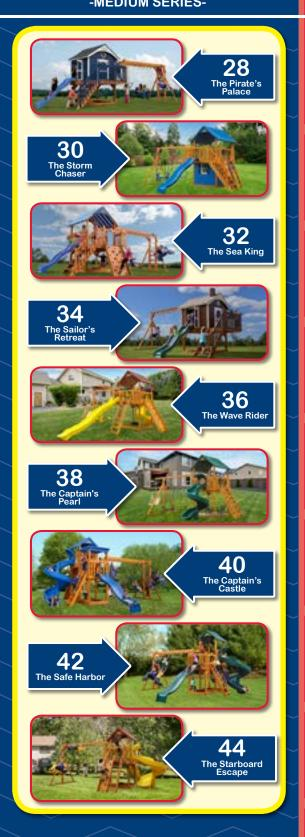






PIRATE SHIP -MEDIUM SERIES-

TEDDY BEAR -SMALL SERIES-





ABOUT US KING SWINGS

It all started 30 years ago in a 1600-square-foot workshop in Lancaster, PA. King Swings, a family owned and operated company, began designing, manufacturing, and installing swing sets. Today our production facility has swelled to 34,000 square feet. Made by some of the finest Amish craftsmen in the country, our swing sets will provide long hours of fun for your children and grandchildren.

We make sure our swing sets are safe. Built to support adult weight, the deck surfaces can bear up to 1000 pounds and the rides up to 250 pounds. So parents, you can play along with your kids! All lumber is sanded to be splinter-free, with rounded corners and edges.

Swing sets are unmatched for aiding in children's physical, mental, social and emotional development. Exercising in fresh air stimulates muscle growth, increases coordination, and develops the mind.

> Thank you for choosing King Swing products. We're confident you will not be disappointed.

Benuel S. King -Owner-



* We offer moving services on all swing sets. Contact your local dealer for info.



30 Year Weather **Resistant Shingles**



Logo Design

Stainless Steel Swing

Hangers & Bolts

Easy Access Points & Safety Hand Rails

WHAT GOES INTO OUR SUJICES ETS

It all starts with a tree. Trees grown in managed forests are a renewable resource that take less energy to produce than other building materials.

CUSTOMER TESTINONICAL

Wood is a wonderful building material for a variety of reasons. It can be cut, shaped and sanded easily. Finally, wood is just plain beautiful!







The Strasburg Railroad - Strasburg, PA

DID YOU KNOW?

do not get enough exercise which increases their risk of becoming obese!

- and depression.

- and the flu.

WHY BUY A SWAING SET?

• Time outside lowers children's risk of hyperactivity

& PLAY!

• Outside play stimulates kids' imaginations, expanding their creative thinking.

• Children who create and play together face-to-face get along better with others.

• Children who spend time outside are calmer.

• Fresh air and exercise help stave off infections, colds,



SO GET OUT

FREQUENTLY ASKED

Q: Is pressure treated lumber safe for my children?

A: Yes, pressure treated lumber is 100% safe and environmentally friendly and is backed by a limited lifetime warranty.

Q: We may have to move within the near future, is now the time to buy a swingset?

A: It's simple! We offer full moving services on all our swing sets.

Q: How will my swingset be anchored into the ground?

A: All of our swing sets are anchored using 18" pieces of metal rebar.

Q: Can this lumber be painted or stained?

A: Yes, as long as the wood is completely dry, you can stain or paint your playset.

Q: Can a grown adult join in on the fun?

A: Sure, go out and enjoy some fun with your children! Our playdecks have a tip-proof design and will easily support an adult.



King Swings warrants its swing sets used in residential applications. To receive warranty benefits, the enclosed warranty application must be filled out and mailed to King Swings within 90 days of purchase. Warranties are for original purchaser at the original installation address. Any alterations, relocation, or improper installation of your playset will void the warranty.

King Swings warrants that workmanship of your playset will be without fault for up to 5 years. We extend a limited lifetime warranty on all pressure treated lumber against decay & insect damage. In addition, all canopies sliding boards, metal components, swings and accessories are warranted for 5 years from purchase.

King Swings products are not warranted as being suitable for a particular purpose. The suitability of the product is for the purchaser to determine. This warranty does not cover normal wear and tear, failure to properly maintain the playset, or damage resulting from misuse or abuse of the product. All damage done by acts of nature such as lightning, storms, hurricanes, tornadoes, earthquakes or any extreme weather conditions are not covered.

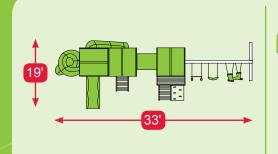
King Swings reserves the right to request photographs and/or physical evidence of the product claimed to be defective, and to recover product prior to any warranty work being authorized. All shipments of products returned for inspection will be paid by consumer. If the defect is covered by manufacturers warranty, the manufacturer will remedy the warranty claim within a reasonable time frame.

5 MEAR WITED LIFETIME & NTRY

The remedy will consist of repair or replacement of the defective piece unless it is not practical. If this would be the outcome manufacturer will reimburse the original purchaser for the value of the defective piece.

Adult supervision is recommended while children are enjoying their playset All children must maintain a safe distance from moving play equipment. For safety and comfort reasons, the manufacturer reserves the right to make design & structural changes without notice.

THE ROCKET LAUNCHER XTREME



THE ROCKET LAUNCHER XTREME

Border Needed:120'Rubber Mulch Needed:4 TonWood Mulch Needed:12 cu. yrds.Weed Guard Needed:975 squ. ft.Total Space Needed:25' x 39'



This Model Includes:

Towers	4x8 Double Deck, 4x6 Play D
Tower Connectors	3' Tunnel Tube
Slides	7' Turbo Tube Slide, 14' Avala Slide,18' Ball Pit Blast
Climbers	5' Ladder, 5' Rock Climbing W Combo
Sandbox	4' x 4' (12 Bags of Sand Need

14







T

Children who create and play together face-to-face get along better with others.

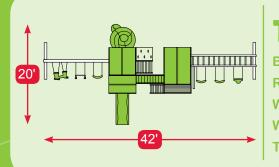
eck	
inche	

ed)

Roof Type	Fabric	1
Swing Bar	3 Position 8' High Beam	
Rides	Belt Swing, Trapeze Bar, Plastic Glider, Deluxe Toddler Swing	
un Accessories	Ship Wheel, Telescope, Tic-Tac-Toe, Ball Pit w/ 1500 Playballs	

15

THE MOON WALK AMAN



THE MOON WALK

order Needed:	140'
ubber Mulch Needed:	5 Ton
lood Mulch Needed:	15 cu. yrds.
leed Guard Needed:	1250 squ. ft.
otal Space Needed:	26' x 48'

This Model Includes:

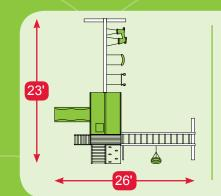
Towers	4x8 Double Deck, 6x6 Playho w/ 2' x 6' Deck
wer Connectors	Wobbly Bridge
Slides	7' Turbo, 10' Waterfall Slide
Climbers	7' Rock Climbing Wall/Ladde Staircase
Sandbox	4' x 4' and 6' x 6' (39 Bags of Sand Needed)



-

				$\left \right\rangle$
use	Roof Type	Poly	\mathbf{N}	
	Swing Bar	3 Position 10' High Beam, 3 Position Monkey Bar		
Combo,	Rides	3 Belt Swings, Trapeze Bar, Plastic Glider, Deluxe Toddler Swing		
	Fun Accessories	Fire Pole, Picnic Table, 2 Telescopes, 2 Ship Wheels, 1 Bubble Panel, 1 Tic-Tac-Toe		
	$\langle \times$			17

THE SPACE STATION



THE SPACE
STATIONBorder Needed:112'Rubber Mulch Needed:3 TonWood Mulch Needed:9 cu. vr

Rubber Mulch Needed:3 TonWood Mulch Needed:9 cu. yrds.Weed Guard Needed:925 squ. ft.Total Space Needed:29' x 32'



This Model Includes:

the PA

Towers	6' x 6' Playhouse w/ 2' Deck
wer Connectors	N/A
Slides	10' Waterfall Slide
Climbers	5' Climbing Wall/Cargo Net Combo Staricase
Sandbox	6' x 6' (27 Bags of Sand Nee

18





Kids who play video games have shorter attention spans than those who exercise.

Roof Type	Asphalt
Swing Bar	3 Position Monkey Bar, 3 Position 10' High Beam
Rides	Belt Swing, Trapeze, Plastic Glider, Tire Swing

Fun Accessories

ries Ship Wheel, Teles

19

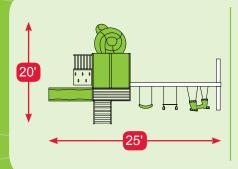
THE LAUCHING PAD

Play Deck Roofing Choices





THE LAUNCHING PAD



Border Needed: 98' Rubber Mulch Needed: 2 Ton Wood Mulch Needed: 6 cu. yrds. Weed Guard Needed: 800 squ. ft. Total Space Needed: 26' x 31'

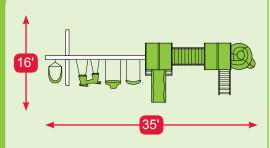
This Model Includes:

Towers	6' x 8' Double Deck Playhouse Tower
Tower Connectors	N/A
Slides	10' Waterfall Slide, 7' Turbo Tube Slide
Climbers	Staircase, 7' Rock Climbing Wall Ladder Combo
Sandbox	4' x 6' (18 Bags of Sand Needed)
Roof Type	Fabric
Swing Bar	3 Position 10' High Beam
Rides	Belt Swing, Trapeze, Plastic Glider
Fun Accessories	1 Ship Wheel, 2 Telescope



ear View





THE SPACE WALK

Border Needed:138'Rubber Mulch Needed:3 TonWood Mulch Needed:10 cu. yrds.Weed Guard Needed:966 squ. ft.Total Space Needed:23' x 42'

This Model Includes:

Towers	(2) 4' x 4' Playdecks
ower Connectors	Wobbly Bridge
Slides	5' Super Spiral Slide, 10' Wa
Climbers	Ramp
Sandbox	4' x 4' (12 Bags of Sand Nee



Poly

Plastic

Fabric



Did You Know?

7

Kids do better on tests when they play first because of increased brain oxygen.

Roof Type	Plastic
Swing Bar	4 Position 8' High Beam
Rides	Belt Swing, Deluxe Toddler Swing, Plastic Glider, Hammock Swing
Fun Accessories	Ship Wheel, Telescope, Lemonade Stand w/ 2 chairs, Decking and Railing under tower

erfall Slid

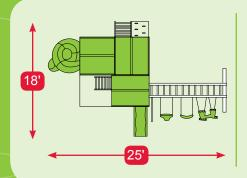
led)







THE SHOOTING STAR



Border Needed: 110' Rubber Mulch Needed: 2 Ton Wood Mulch Needed: 6 cu. yrds. Weed Guard Needed: 770 squ. ft. Total Space Needed: 24' x 32'

Towers	8' x 8' Triple Deck Tower
Tower Connectors	N/A
Slides	7' Super Spiral Slide, 8' Waterfall Slide
Climbers	3' Ladder, 4' Ladder, 5' Rock Climbing Wall/ Ladder Combo
Sandbox	4' x 4' (12 Bags of Sand Needed)
Roof Type	Clapboard
Swing Bar	3 Position Monkey Bar
Rides	Belt Swing, Infant Bucket, Plastic Glider
Fun Accessories	4' Picnic Table, Tic-Tac-Toe, 2 Telescopes, 1 Periscope, 2 Ship Wheels, Steering Wheel, Bubble Panel, Fire Pole, Ball Pit w/ 1500 Playpen Balls

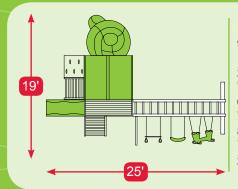












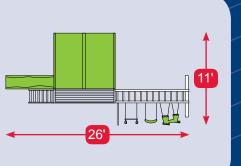
Border Needed: 98' Rubber Mulch Needed: 2 Ton Wood Mulch Needed: 6 cu. yrds. Weed Guard Needed: 800 squ. ft. Total Space Needed: 25' x 31'

6' x 8' Double Deck
N/A
7' Turbo Tube Slide, 10' Waterfall Slide
7' Rock Climbing Wall/Ladder Combo, Staircase
4' x 6' (18 Bags of Sand Needed)
Clapboard
3 Position Monkey Bar
Belt Swing, Trapeze, Plastic Glider
4' Picnic Table, Bubble Panel, Tic-Tac-Toe, Ship Wheel, Telescope, Fire Pole



THE PIRATE'S PALACE

Border Needed: 98' Rubber Mulch Needed: 2 Ton Wood Mulch Needed: 6 cu. yrds. Weed Guard Needed: 545 squ. ft. Total Space Needed: 17' x 32'



This Model Includes:

Towers	6' x 6' Playhouse with 2' Front Deck
Tower Connectors	N/A
Slides	10' Waterfall Slide
Climbers	Staircase
Sandbox	6' x 6' (27 Bags of Sand Needed)
Roof Type	Asphalt
Swing Bar	3 Position Monkey Bar
Rides	Trapeze, Belt Swing, Plastic Glider
Fun Accessories	Ship Wheel, Telescope, Fire Pole



S-I - Stained

Playhouse Roofing Asphalt

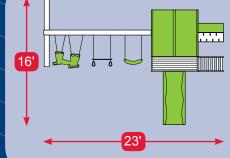


THE PIRATE'S PALACE





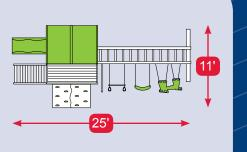




Towers	6' x 8' Playdeck w/ decking under tower and clubhouse walls
Tower Connectors	N/A
Slides	10' Waterfall Slide
Climbers	Staircase, 5' climbing wall/ladder combo
Sandbox	N/A
Roof Type	Plastic
Swing Bar	3 Position 8' High Beam
Rides	Belt Swing, Trapeze Bar, Plastic Glider
Fun Accessories	Ship Wheel, Telescope, Tic-Tac-Toe

THE SEA KING

Border Needed: 98' Rubber Mulch Needed: 2 Ton Wood Mulch Needed: 6 cu. yrds. Weed Guard Needed: 545 squ. ft. Total Space Needed: 17' x 31'



This Model Includes:

Towers	6' x 8' Play Deck
Tower Connectors	N/A
Slides	10' Waterfall Slide
Climbers	5' Full Width Rock Climbing Wall, Staircase
Sandbox	6' x 6' (27 Bags of Sand Needed)
Roof Type	Fabric
Swing Bar	3 Position Monkey Bar
Rides	Belt Swing, Trapeze, Plastic Glider
Fun Accessories	Telescope, Ship Wheel, Fireman's Pole





Over-sized family play deck!







THE SEA KING

33

THE SAILOR'S RETREAT

Playhouse Roofing

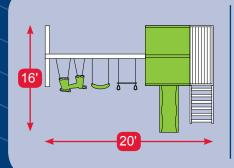








THE SAILOR'S RETREAT



Border Needed: 96' Rubber Mulch Needed: 2 Ton Wood Mulch Needed: 7 cu. yrds. Weed Guard Needed: 575 squ. ft. Total Space Needed: 22' x 26'

This Model Includes:

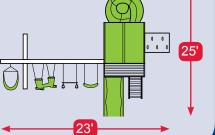
Towers	6' x 6' Playhouse with 2' Front Deck
Tower Connectors	N/A
Slides	10' Waterfall Slide
Climbers	Staircase
Sandbox	6' x 6' (27 Bags of Sand Needed)
Roof Type	Asphalt
Swing Bar	3 Position 10' High Beam
Rides	Belt Swing, Plastic Glider, Trapeze
Fun Accessories	Ship Wheel, Telescope



S-C - Stained

THE WAVE RIDER

Border Needed: 122' Rubber Mulch Needed: 3 Ton Wood Mulch Needed: 9 yrds. Weed Guard Needed: 924 squ. ft. Total Space Needed: 33' x 28'



This Model Includes:

Towers	6' x 8' Playdeck w/ 6' deck height
Tower Connectors	N/A
Slides	6' Super Spiral Slide, 14' Avalanche Slide
Climbers	6' Ladder, 6' Full Width Climbing Wall
Sandbox	6' x 6' (27 bags of sand needed)
Roof Type	Plastic
Swing Bar	4 Position 8' High Beam
Rides	Belt Swing, Trapeze Bar, Plastic Glider, Hammock Swing, 3 Rope Tire Swing
Fun Accessories	Telescope, Ship Wheel





THE WAVE RIDER

NEW for 2018! 6' Deck Height

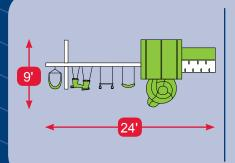
THE CAPTAIN'S PEARL

38



NEW for 2018! 6' Deck Height

THE CAPTAIN'S PEARL



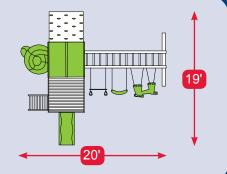
Border Needed: 96 ft. Rubber Mulch Needed: 2 Ton Wood Mulch Needed: 5 yrds. Weed Guard Needed: 450 squ. ft. Total Space Needed: 15' x 32'

Towers	6' x 6' Play deck w/ 6' deck height
Tower Connectors	N/A
Slides	6' Super Spiral Slide
Climbers	6' Climbing Wall/Ladder Combo
Sandbox	N/A
Roof Type	Plastic
Swing Bar	4 positions, 8' high beam
Rides	Belt Swing, Trapeze Bar, Plastic Glider, Hammock Swing
Fun Accessories	Ship Wheel, Telescope, Tea Table and Chairs, Decking Under Tower



THE CAPTAIN'S CASTLE

Border Needed: 108' **Rubber Mulch Needed:** 2 Ton Wood Mulch Needed: 7 yrds. Weed Guard Needed: 729 squ. ft. **Total Space Needed:** 27' x 27'



4' x 8' Double Deck
N/A
10' Waterfall Slide, 7' Super Spiral Slide
5' Ladder, 7' full width climbing wall
4' x 4' (12 Bags of Sand Needed)
Plastic with Pergola
3 Position Monkey Bar
Belt Swing, Trapeze Bar, Plastic Glider, Hammock Swing
Telescope, Tic-Tac-Toe, Fireman's Pole





THE SAFE HARBOR

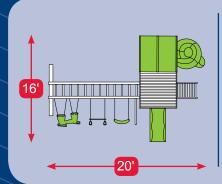
Play Deck Roofing Choices Fabric

Plastic

Poly



THE SAFE HARBOR



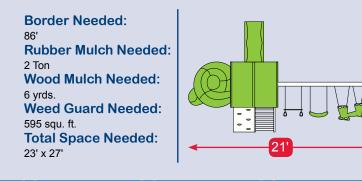
Border Needed: 98' Rubber Mulch Needed: 2 Ton Wood Mulch Needed: 6 yrds. Weed Guard Needed: 600 squ. ft. Total Space Needed: 22' x 27'

Towers	4' x 8' Split Level Playdeck
Tower Connectors	N/A
Slides	6' Super Spiral Slide, 10' Waterfall Slide
Climbers	5' Ladder
Sandbox	4' x 4' (12 Bags of Sand Needed)
Roof Type	Plastic
Swing Bar	3 Position Monkey Bar
Rides	Belt Swing, Trapeze Bar, Plastic Glider, Deluxe Toddler Swing
Fun Accessories	Ship Wheel, Telescope, Tic-Tac-Toe, Fireman's Pole



THE STARBOARD ESCAPE

17



This Model Includes:

Towers	4' x 6' Playdeck
Tower Connectors	N/A
Slides	10' Waterfall Slide, 5' Super Spiral Slide
Climbers	5' Rock Climbing Wall/Ladder Combo
Sandbox	4' x 4' (12 Bags of Sand Needed)
Roof Type	Plastic
Swing Bar	3 Position 8' High Beam
Rides	Plastic Glider, Belt Swing, Trapeze
Fun Accessories	Tic-Tac-Toe, Telescope, Ship Wheel







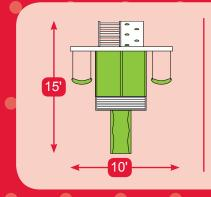
THE STARBOARD ESCAPE

45







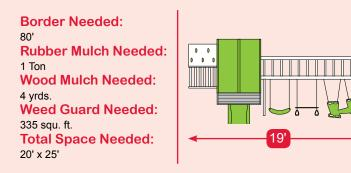


Border Needed: 64' Rubber Mulch Needed: 1 Ton Wood Mulch Needed: 3 cu. yrds. Weed Guard Needed: 240 sq. ft. Total Space Needed: 12' x 20'

Towers	4' x 6' Playdeck
Tower Connectors	N/A
Slides	10' Waterfall Slide
Climbers	5' Rock Climbing Wall/Ladder Combo
Sandbox	4' x 4' (12 Bags of Sand Needed)
Roof Type	Fabric
Swing Bar	2 Position 7' High Beam
Rides	2 Belt Swing
Fun Accessories	Telescope, Ship Wheel



CUBBY'S FORT



This Model Includes:

Towers	4' x 6' Playdeck
Tower Connectors	N/A
Slides	10' Waterfall Slide
Climbers	5' Rock Climbing Wall/Ladder Combo
Sandbox	4' x 4' (12 Bags of Sand Needed)
Roof Type	Clapboard
Swing Bar	3 Position Monkey Bar
Rides	Belt Swing, Trapeze, Plastic Glider
Fun Accessories	Telescope, Ship Wheel, Tic-Tac-Toe



48 🤇



CUBBY'S FORT

(A)

Acres of

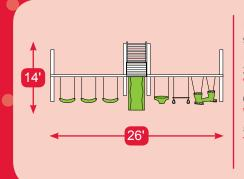
49

THE WISH BEAR'S DREAM

COLUMN TWO IS NOT



THE WISH BEAR'S DREAM



Border Needed: 96' Rubber Mulch Needed: 2 Ton Wood Mulch Needed: 6 cu. yrds. Weed Guard Needed: 540 sq. ft. Total Space Needed: 18' x 30'

This Model Includes: Towers 2' x 2' Playdeck Tower Connectors N/A Slides 10' Waterfall Slide Climbers 5' Ladder

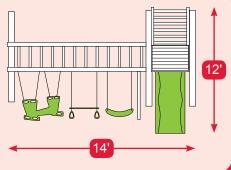
Sandbox	2' x 2' (3 bags of sand needed)	
Roof Type	N/A	
Swing Bar	(2) 3 Position 8' High Beams	
Rides	3 Belt Swings, Trapeze Bar, Plastic Glider, Deluxe Toddler Swing	
Fun Accessories	Telescope	



THE HONEY BEAR HANGOUT



52 🔵



This Model Includes: •

Towers	2' x 2' Playdeck
Tower Connectors	N/A
Slides	10' Waterfall Slide
Climbers	5' Ladder
Sandbox	2' x 2' (3 bags of sand needed)
Roof Type	N/A
Swing Bar	3 Position Monkey Bar
Rides	Belt Swing, Trapeze, Plastic Glider
Fun Accessories	Telescope, Fireman's Pole





THE HONEY BEAR HANGOUT

TEDDY'S TOWER

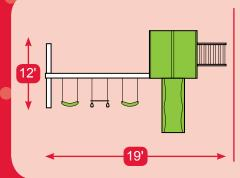
54

A CAR MADE



WETHER





Border Needed: 80' Rubber Mulch Needed: 1 Ton Wood Mulch Needed: 5 cu. yrds. Weed Guard Needed: 480 sq. ft. Total Space Needed: 18' x 25'

This	Mod	ehI	nclua	es:

Towers	4' x 4' Playdeck
Tower Connectors	N/A
Slides	10' Waterfall Slide
Climbers	5' Ladder
Sandbox	4' x 4' (12 Bags of Sand Needed)
Roof Type	Fabric
Swing Bar	3 Position 8' High Beam
Rides	2 Belt Swings, Trapeze
Fun Accessories	Telescope, Ship's Wheel



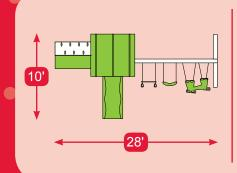








THE FUZZY BEAR RIDE



Border Needed: 100' Rubber Mulch Needed: 2 Ton Wood Mulch Needed: 6 yrds. Weed Guard Needed: 576 squ. ft. Total Space Needed: 16' x 36'

57

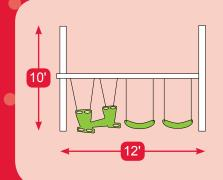
Towers	6' x 6' Playdeck
Tower Connectors	N/A
Slides	10' Waterfall Slide
Climbers	5' Climbing Wall/Ladder Combo
Sandbox	6' x 6' (24 bags of sand needed)
Roof Type	Fabric
Swing Bar	4 Position 8' High Beam
Rides	1 Belt Swing, Trapeze Bar, Plastic Glider
Fun Accessories	Ship Wheel, Telescope, Tic-Tac-Toe







ECONOMY SWINGSET



Border Needed: 52' Rubber Mulch Needed: 1 Ton Wood Mulch Needed: 2 yrds. Weed Guard Needed: 170 sq. ft. Total Space Needed: 16' x 16'

Towers	N/A
Tower Connectors	N/A
Slides	N/A
Climbers	N/A
Sandbox	N/A
Roof Type	N/A
Swing Bar	3 Position 10' High Beam
Rides	2 Belts, Plastic Glider
Fun Accessories	N/A







Our stained sets are built of pressure treated yellow pine lumber, covered with a high quality, penatrating oil based stain. This attractive stain will keep your playset beautiful for years to come.







4x8 Double Deck (5' & 7' Deck Height)



4x8 Split Level Deck (4' & 5' Deck Height)



Our painted sets are built of pressure treated yellow pine lumber, covered with a high qual-ity water based paint. We have 13 different paint colors to choose from. Only playhouses and playdecks are available with paint. No components that touch the ground will be painted. (Example: A-frames, monkey bars, and sand boxes are cedar stained)







6x6 Playhouse (5' Deck Height)



6x8 Double Deck **Playhouse Tower** (5' & 7' Deck Height)



8x8 Triple Deck Tower (4', 5' & 7' Deck Height)



4x6 Playdeck (5' Deck Height)



6x6 Playdeck (5' Deck Height)



6x8 Double Deck (5' & 7' Deck Height)





3 Position High Beam (Approx. 10 ft. High)



2 Position Beam (Approx. 8 ft. High)




6x8 Playdeck (5' Deck Height)




4x4 Playdeck (5' Deck Height)




ADD A TOWER WITH A 3



Wobbly Bridge



Solid Bridge



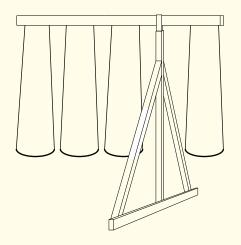
Tunnel



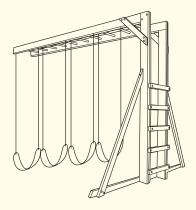
3 Positon Standard Beam (Approx. 8 ft. High)



3 Position Monkey Bar (Approx. 8 ft. High)



4 Positon Standard or High Beam (8 or 10 ft. High)



4 Position Monkey Bar (Approx. 8 ft. High)





10 ft. Waterfall Slide (5 ft. Deck Height)



10 ft. Avalanche Slide (5 ft. Deck Height)



14 ft. Avalanche Slide (7 ft. Deck Height)



- 7 ft. Turbo Tube Slide (7 ft. Deck Height)
- 5 ft. Turbo Tube Slide (5 ft. Deck Height) *Blue & Green Only



- 10 ft. Tunnel Express Slide (5 ft. Deck Height)
- 14 ft. Tunnel Express Slide (7 ft. Deck Height)



10 ft. Sidewinder Slide (5 ft. Deck Height)







of summer!





5 or 6 ft. Climbing Wall/Ladder Combo



5, 6 or 7 ft. Full Width **Climbing Wall**

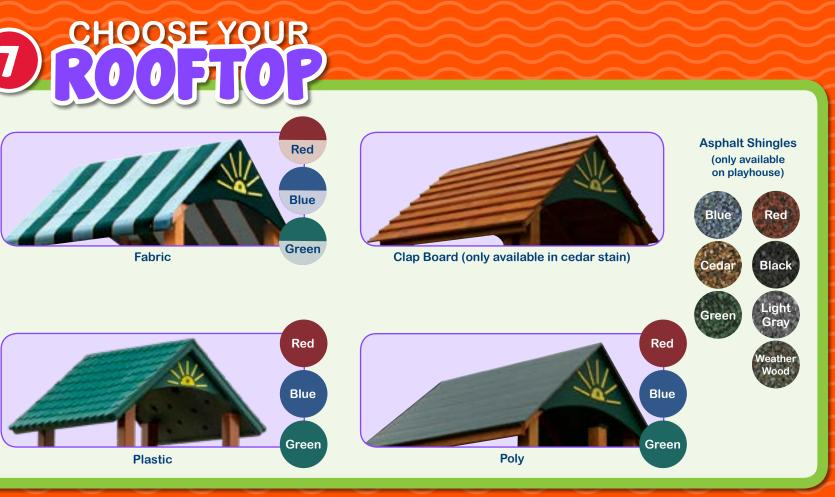


5, 6 or 7 ft. Cargo Net



5, 6 or 7 ft. Laddder









7 ft. Climbing Wall/Ladder Combo



Staircase

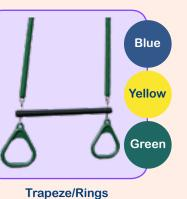






Belt Swing







Bucket Swing



Deluxe Toddler Swing



Buoy Ball




Buoy Ball/Trapeze Combo



2 Rope Tire Swing



3 Rope Tire Swing



Tic-Tac-Toe




Plastic Glider



Together Swing



Hammock Swing





4 or 6 ft. Picnic Table





Tea Table and Chairs

BALL PIT

Let your kids dive-in and bury themselves in these clean and safe lightweight balls. The wiggles and giggles are sure to follow!

INCLUDES

BALLS

2x4, 4x4, 4x8, 6x6 Sandbox Covers

Available for ALL MODELS



Mulch, Edging & Weed Guard

ROUNDED Plastic Edging

Swing & Slide Mat



F1 |

3

4

WOOD MULCH

(2)

SURFACING OPTIONS

1. Rubber Mulch:

- Exceptional shock absorbancy
- Reduced risk of playground injuries
- Minimal Maintenance
- Dries quickly after rain
- Will not decompose
- Will not fade
- Non-Staining
- Non-toxic
- Does not freeze
- 99.9% Steel Free





Rubber Mulch Colors



2. Wood Mulch & Borders:

For a traditional play area, we also offer wood mulch accented with wood edging for a clean and classy look.

3. Plastic & Wood Borders:

Keep your play area neat and tidy with our plastic & wood interlocking borders, which come in 4' sections.

4. Weed Guard:

Keep the weeds where they belong, outside of your play area, with our landscaping screen. Our screen comes in wide rolls and can be cut to the desired length for your playset.



Thank You!

For Choosing King Swings

Enjoy!



Your Local Dealer: